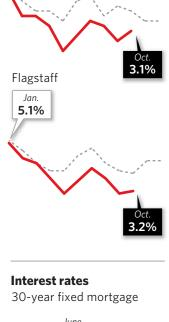
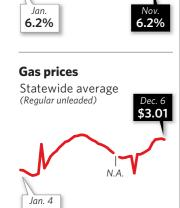


2,679,500 2,753,500 Unemployment Arizona 4.4% Phoenix 3.9% Oct. **3.1%** Flagstaff 5.1%

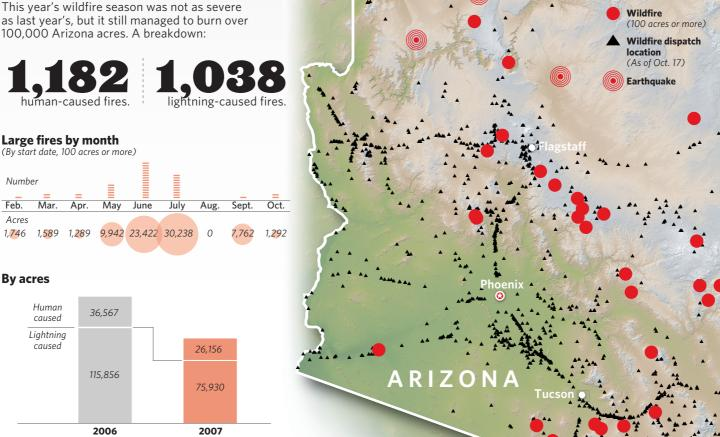




6.7

Sources: Department of Defense Office of the State Forester, USGS. National Forest Service, U.S. Bureau of Labor, Department of Homeland Security, National Weather Service, U.S. Border Patrol, Arizona Land Department, WNBA, ESPN, Mortgage Bankers Association. AAA of Arizona, Information Market, Republic research

\$2.35



On the Arizona border (Fiscal year ending Sept. 30) As the political battle over securing the border raged, the numbers kept adding up. A look at some key end-of-the-year statistics for our two border sectors:

416,231 213

85373

85335

85340

85307₈₅₃₀₇ 8

85323

85353

85375

85374

85338

85326

85338

85361

Valley foreclosures by ZIP code 0 10

85310

85308

85306

85302

8530

85339

85027

85023

85021 85051

85045

85050

85024

85028

85048

85255

85251

85018

85282

85283

85284

85226

85006 85008 85257

100

85259

85268

85206

85236

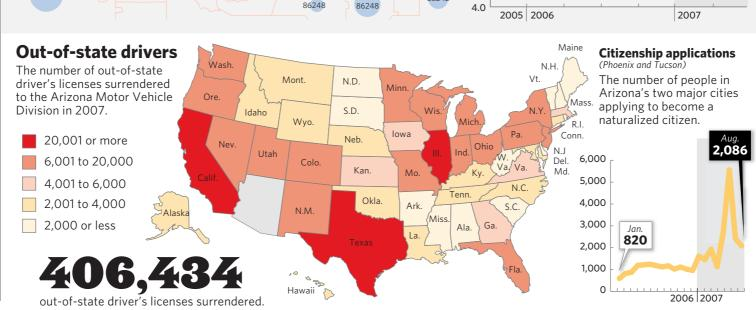
85234


85233

third quarter of 2007 hit a 21-year high. 85263 **Delinquency rates** (Single-family homes and complexes with four or fewer units) 5.59% 5.8% 5.6 5.4 5.2 4.7% 5.0 85208 4.8 4.6 4.4 4.2 85242 4.0 2005 2006 2007

Mortgage delinquencies rising

More people are falling behind on their mortgage payments. Delinquencies in the





Our efficient champions

The Phoenix Mercury brought home the WNBA championship in an efficient manner. Mercury players Cappie Pondexter, Penny Taylor and Diana Taurasi combined for eight of the top 20 playoff performances based on efficiency

EFFICIENCY = (Points + Rebounds + Assists + Steals + Blocks) -[(Field Goals Att. - Field Goals Made) + (Free Throws Att. - Free Throws Made) + Turnovers]

Rank	Player	Playoff game	FG made-att.	FT made-att.	Reb.	Assists	Steals	Blocks	Turnovers	Points	Efficiency
1.	C. Pondexter	Sept. 1 vs Silver Stars	12-19	5-6	10	8	1	1	4	33	+41
3.	P. Taylor	Sept. 5 at Shock	11-19	9-11	9	7	3	2	4	32	+39
9.	D. Taurasi	Sept. 8 at Shock	11-20	1-1	8	3	0	1	3	30	+30
12.	P. Taylor	Sept 16 at Shock	6-11	18-18	3	2	2	0	3	30	+29
14.	C. Pondexter	Aug. 24 at Storm	8-15	4-4	5	8	3	0	2	21	+28
15.	C. Pondexter	Sept. 16 at Shock	9-18	7-8	3	10	1	0	2	26	+28
18.	P. Taylor	Aug. 30 at Silver Stars	6-14	6-7	14	5	1	2	3	18	+28
19.	P. Taylor	Sept. 01 vs Silver Stars	9-16	3-4	7	2	2	4	2	23	+28

Comparing regular seasons

2007 2006

(A win moves the square up one; a loss moves it down one)



Stephen J. Raderstorf, Cpl., U.S. Army



Russell P. Borea, Sgt. 1st Class,

Collin R.



Victor M. Langarica, Cpl., U.S. Army

Alan E.



U.S. Army Hershel D.

McCants, CWO, U.S. Army



Kelly D. Youngblood, Pvt., U.S. Army



Ahlquist, Sgt., U.S. Marines

- MARCH



Kasson, Staff Sgt., U.S. Army Christopher R.



Brevard, Sgt. First Class, U.S. Army Damian Lopez

Rodriguez, Pvt.,

U.S. Army



Ryan S. Dallam, Spc.,



U.S. Army Ismael G.



U.S. Army Brice A. Pearson, Sgt.,

Solorio, Spc.,



Anthony J. Sausto, Pvt.,

U.S. Army



Christopher N. Gonzalez, Sgt., U.S. Army



Coty J. Phelps, Spc., U.S. Army



Anthony D. Ewing, Sgt., U.S. Army



Charles R. Browning, Sgt., U.S. Army



Christopher, Sgt., U.S. Army

Caleb P.



Frank M. Sandoval, Sgt., U.S. Army



Hugo V. Mendoza, Spc., U.S. Army